
Arthur A. Benjamin Health Professions High School

2022-2023 School Accountability Report Card (Published During the 2023-2024 School Year)



General Information about the	School Accountability Report Card (SARC)
SARC Overview	-
DataQuest	
DATA UEST	
California School Dashboard	
California School	
Internet Access	

About this School


2022-23 Student Enrollment by Grade Level


Grade Level	Number of Students
Grade 9	
Grade 10	
Grade 11	
Grade 12	
Total Enrollment	

2022-23 Student Enrollment by Student Group

Student Group	Percent of Total Enrollment
Female	
Male	
American Indian or Alaska Native	
Asian	
Black or African American	
Filipino	
Hispanic or Latino	
Native Hawaiian or Pacific Islander	
Two or More Races	
White	
English Learners	
Foster Youth	
Migrant	
Socioeconomically Disadvantaged	
Students with Disabilities	

A. Conditions of Learning	State Priority: Basic





Health		

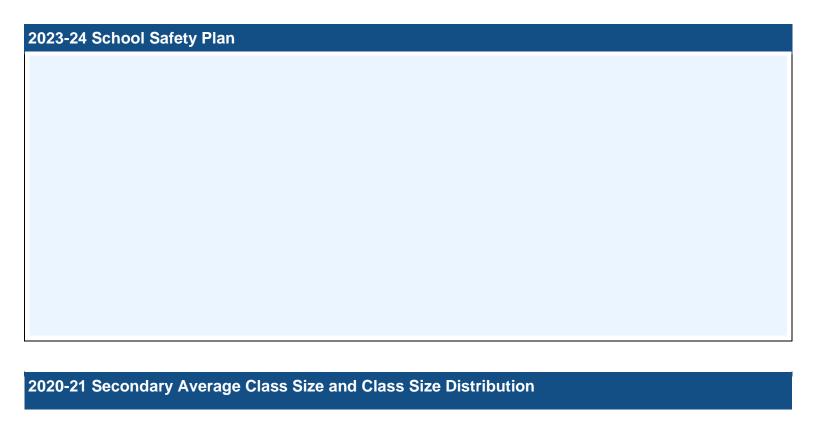
Percentage of Students Meeting or Exceeding the State Standard on CAASPP						
Subject	School 2021-22	School 2022-23	District 2021-22	District 2022-23	State 2021-22	State 2022-23
English Language Arts/Literacy						
Mathematics						



CAASPP

B. Pupil Outcomes	State Priority: Other Pupil Outcomes

C. Engagement	State Priority: Pupil Engagement



2022-23 Secondary Average Class Size and Class Size Distribution

Subject	Average Class Size	Number of Classes with 1-22 Students	Number of Classes with 23-32 Students	Number of Classes with 33+ Students
English Language Arts				
Mathematics				
Science				
Social Science				

2022-23 Ratio of Pupils to Academic Counselor

Title	Ratio
Pupils to Academic Counselor	

Fiscal Year 2021-22 Expenditures Per Pupil and School Site Teacher Salaries

Level	Total Expenditures	Expenditures
	Per Pupil	

